EMAUX "SE" Series Commercial Pump







Cast Iron Impellers AISI-304 Stainless Steel Impeller

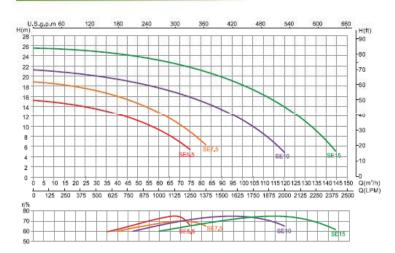
Highlight Features:

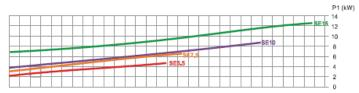
- Asynchronous, Two poles
- Class insulation: F
- IP55 Waterproof standard
- · Built-in thermal protection
- Overload protection
- Available in 380V/50Hz
- Cast Iron or AISI 304 Stainless steel impeller available

"SE" Series Commercial Pump

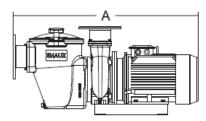
"SE" series heavy duty pump build to cater commercial usage (e.g Large-size swimming pool, spa pool, water feature, etc). Cast iron body with easy to clean large strainer basket. Stainless Steel or Metal Impellers option to match your need. Available with ABB Motor.

Technical Information





Remarks: Flow curve information based on 380V/50Hz motor.



TECHNICAL INFORMATION & Dimension

Code	Model No	Output power	Horsepower	Input power	Connection Size	
88025616	SE5.5	4.0kW	5.5hp	4.7kW	3 inch	90mm
88025611	SE7.5	5.5kW	7.5hp	6.4kW	3 inch	90mm
88025612	SE10	7.5kW	10hp	8.6kW	4 inch	110mm
88025613	SE15	11,0kW	15hp	12,4kW	4 inch	110mm